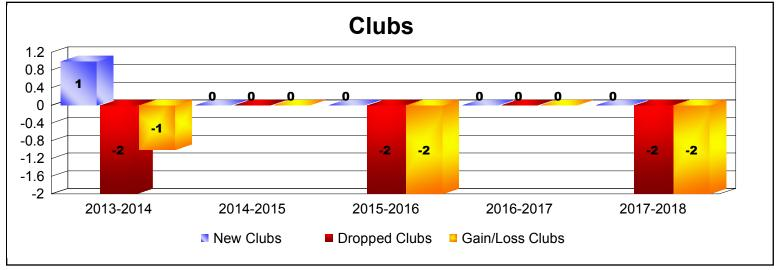
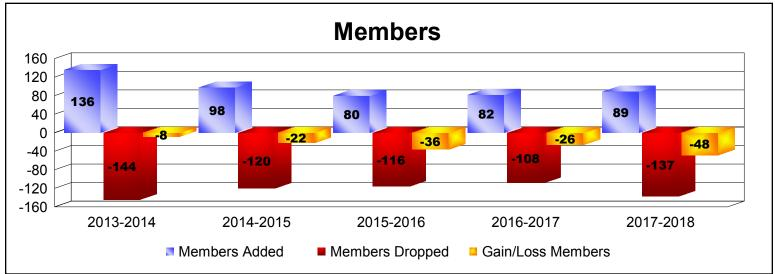
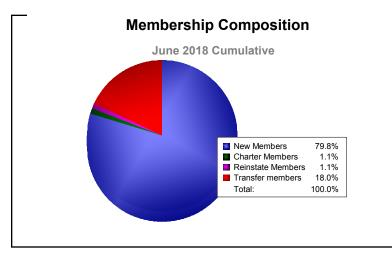
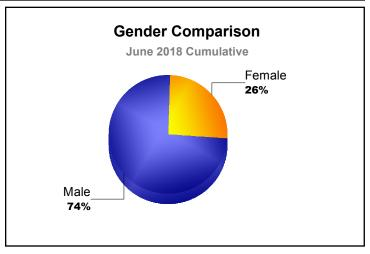
District 105 M As of June 2018 Cumulative

Year	New Clubs	Dropped Clubs	Gain/ Loss Clubs	New Members	Charter Members	Reinstate Members	Transfer Members	Total Member Added	Total Members Dropped	Gain/ Loss Members
2013-2014	1	-2	-1	104	20	4	8	136	-144	-8
2014-2015	0	0	0	90	1	1	6	98	-120	-22
2015-2016	0	-2	-2	70	2	3	5	80	-116	-36
2016-2017	0	0	0	69	0	5	8	82	-108	-26
2017-2018	0	-2	-2	71	1	1	16	89	-137	-48
Average	0	-1	-1	81	5	3	9	97	-125	-28









MBR0065 Page 1 of 1 8/27/2018 9:28:02AM